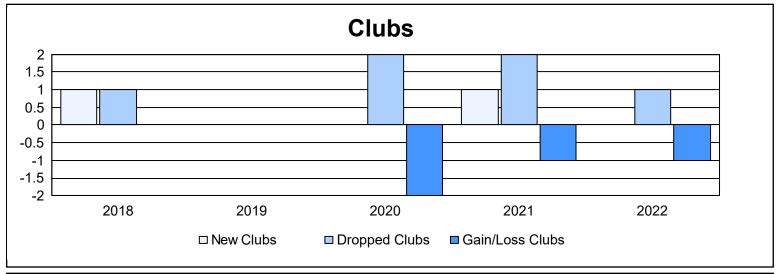
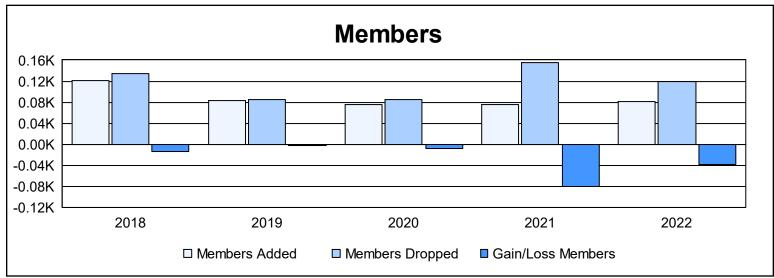
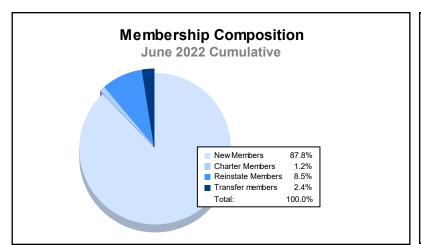
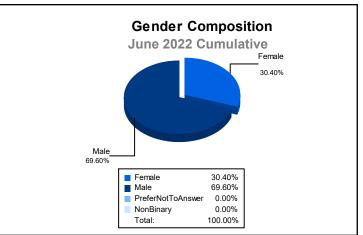
District 42 As of June 2022 Cumulative

Year	New Clubs	Dropped Clubs	Gain/ Loss Clubs	New Members	Charter Members	Reinstate Members	Transfer Members	Total Member Added	Total Members Dropped	Gain/ Loss Members
2017-2018	1	1	0	94	20	4	3	121	135	-14
2018-2019	0	0	0	79	1	2	1	83	85	-2
2019-2020	0	2	-2	68	2	2	4	76	85	-9
2020-2021	1	2	-1	45	25	3	2	75	156	-81
2021-2022	0	1	-1	72	1	7	2	82	120	-38
Average	0	1	-1	72	10	4	2	87	116	-29









MBR0065 Page 2 of 2 6/8/2023 7:57:09AM